

Joint projects and fellowships abroad: as at 31.12.2018 Network activities: in SNSF projects that ended in 2018

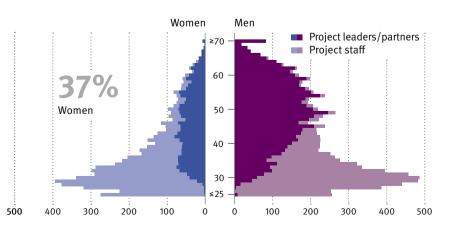
873

*Types of network activities are, for example, information exchanges, joint publications and the sharing of infrastructures. Such international network activities are carried out within the scope of joint projects with international partners and fellowships abroad, as well as in many other SNSF projects.

Ongoing SNSF projects

International cooperation 478 loint projects with international partners 218 Network UK activities* Germany 1297 Fellowships abroad 280 453 USA *Types of network activities are, for example, information exchanges, joint publications and the sharing of infrastructures. Such international network activities are carried out within the scope of joint projects with international partners and fellowships abroad, as well as in many other SNSF projects. Italy Canada France **Ongoing SNSF projects** 6,500 139 Netherlands Austria Australia Spain

Researchers in projects by age and gender

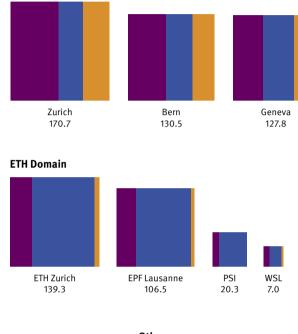


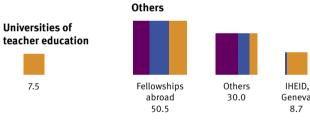
Funding approved in 2018

By institution and discipline

in CHF million

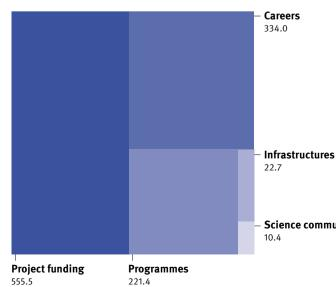
Universities (incl. university hospitals)





By funding category

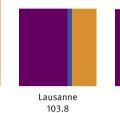
in CHF million



As at: 31.12.2018 Network activities: in projects that ended in 2018

Researchers involved

16,300















Empa 6.5 Eawag 3.1 ZFH 9.7



Universities of applied sciences

FHNW 4.4

SUPSI 4.4

HSLU FHO 0.8 3.0





38% Biology and medicine



Mathematics, natural and engineering sciences social sciences

26% Humanities and

Approved funds in CHF million

1,144

Approved applications

Science communication



Submitted applications: 6,085

Detailed figures for 2018: www.snsf.ch/statistics